

Resverlogix Corp. Corporate Update

May 2018

Calgary, AB & San Francisco, CA

Forward Looking Statement



This news release may contain certain forward-looking information as defined under applicable Canadian securities legislation, that are not based on historical fact, including without limitation statements containing the words "believes", "anticipates", "plans", "intends", "will", "should", "expects", "continue", "estimate", "forecasts" and other similar expressions. In particular, this news release includes forward looking information relating to the Phase 3 BETonMACE clinical trial, Phase 2a kidney dialysis clinical trial and Fabry Disease clinical trial, and the potential role of apabetalone in the treatment of CVD, DM, chronic kidney disease, end-stage renal disease treated with hemodialysis, neurodegenerative disease, Fabry disease, peripheral artery disease and other orphan diseases. Our actual results, events or developments could be materially different from those expressed or implied by these forward-looking statements. We can give no assurance that any of the events or expectations will occur or be realized. By their nature, forward-looking statements are subject to numerous assumptions and risk factors including those discussed in our Annual Information Form and most recent MD&A which are incorporated herein by reference and are available through SEDAR at www.sedar.com. The forward-looking statements contained in this news release are expressly qualified by this cautionary statement and are made as of the date hereof. The Company disclaims any intention and has no obligation or responsibility, except as required by law, to update or revise any forward-looking statements, whether as a result of new information, future events or otherwise.

Contact

Donald J. McCaffrey

Email: <u>ir@resverlogix.com</u>

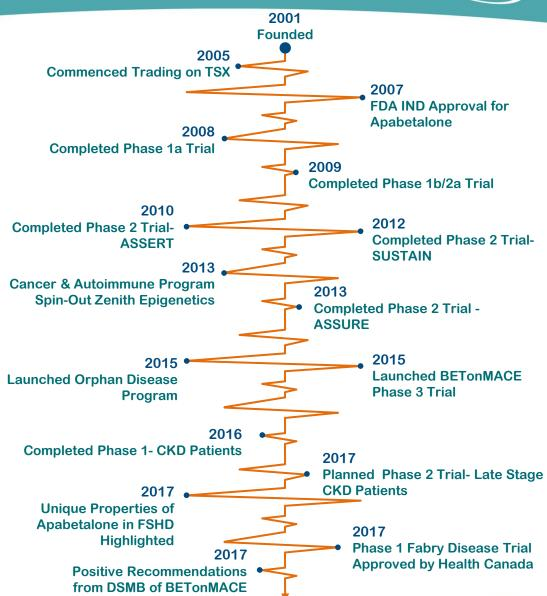
Phone: 403-254-9252

Website: www.resverlogix.com

About Resverlogix



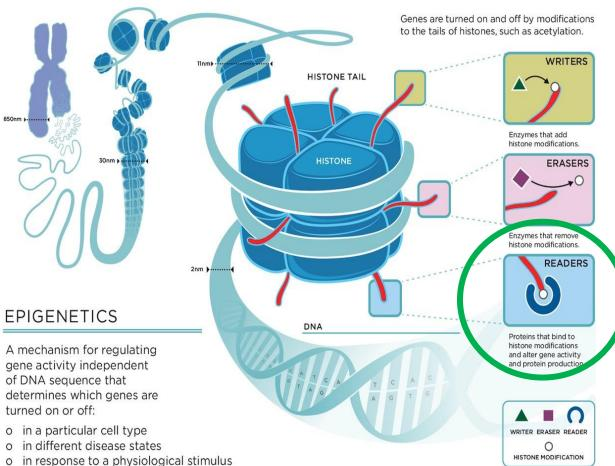
- Resverlogix Corp. (TSX:RVX) is a Calgary and San Francisco based clinical stage biotechnology company focused on the development of apabetalone
- Apabetalone (RVX-208) is a first-inclass small molecule selective BET bromodomain inhibitor, which acts via an epigenetic mechanism that can turn disease-causing genes off, returning them to a quiescent state
- Apabetalone has been the only selective BET bromodomain inhibitor in clinical trials for the past 10 years
 - Discovered & synthesized in 2006
 - Selected using a cell based screen for Apolipoprotein A-I



Epigenetics



CHROMOSOME CHROMATIN FIBRE NUCLEOSOME

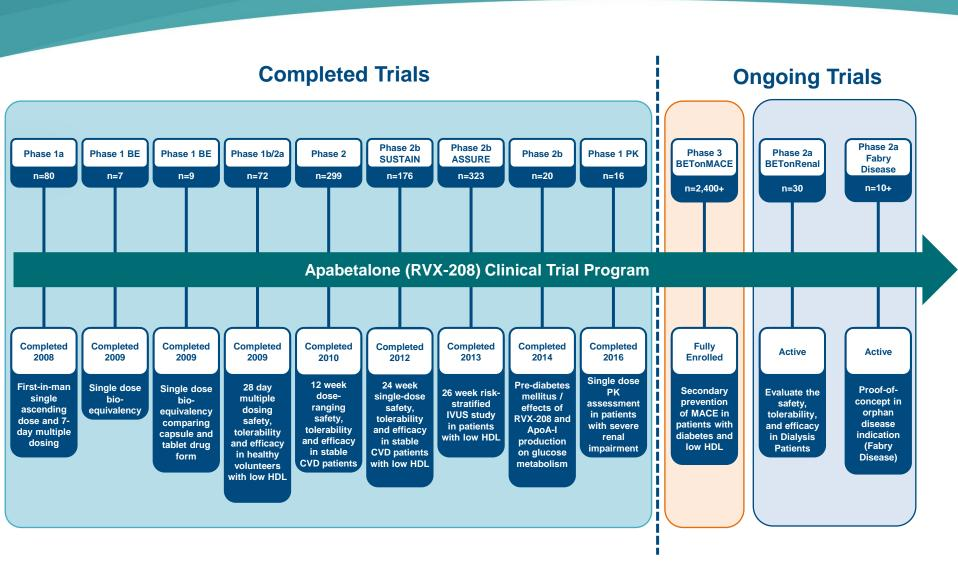


- The epigenetic code refers to modifications to chromatin components that regulate its activity
- Turning genes on or off is regulated by these modifications
 - BET (Bromodomain and Extraterminal Domain) proteins recognize these modifications and turn genes on

COPYRIGHT © 2012 - RICHARD E. BALLERMANN

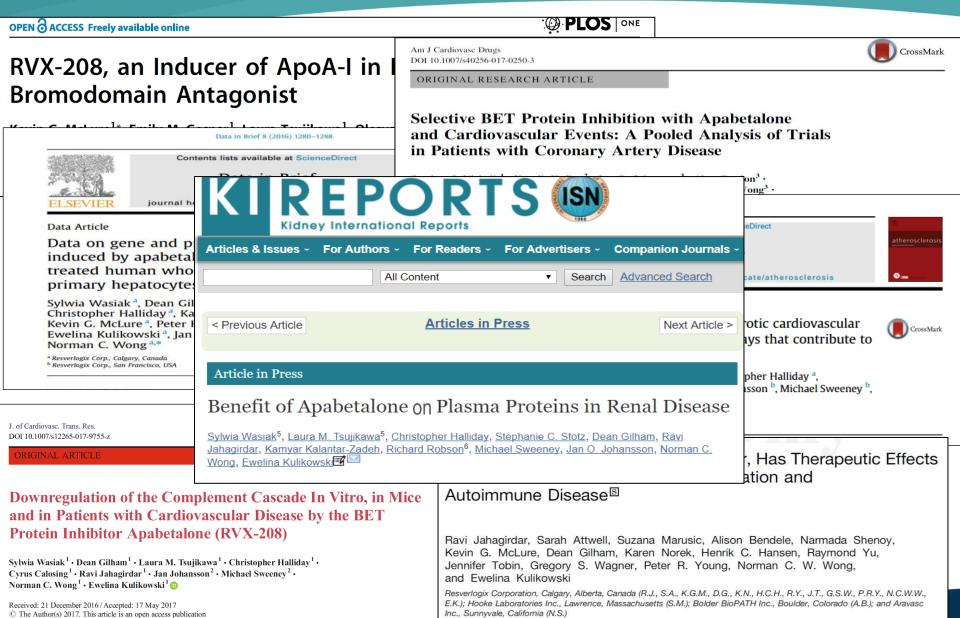
Apabetalone Clinical Trials to Date





BET Literature Impact Growing CVD and Renal Risk





Corporate Overview



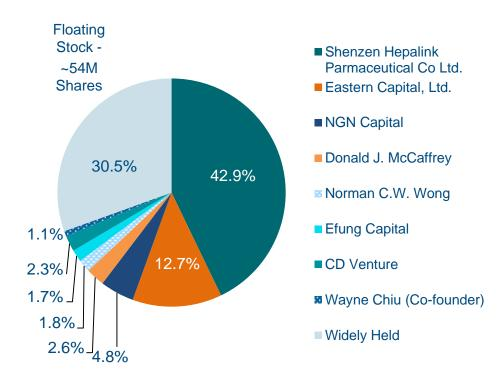
- Resverlogix Corp. (TSX:RVX) is a Calgary and San Francisco based clinical stage biotechnology company focused on the development of apabetalone
- Apabetalone (RVX-208) is a first-in-class small molecule selective BET bromodomain inhibitor, which acts via an epigenetic mechanism that can turn disease-causing genes off, thereby normalizing gene function
 - Apabetalone has been the only selective BET bromodomain inhibitor in clinical trials for the past 10 years
- Resverlogix has initiated clinical trial work for apabetalone in three indications:
 - Cardiovascular Disease (BETonMACE Trial) Phase 3
 - Chronic Kidney Disease (BETonRENAL Trial) Phase 2a
 - Fabry Disease Phase 2a

Capitalization and Financial Profile



Founded	2001
Ticker	TSX: RVX
Market Cap	~C\$250MM
Shares Outstand	175.04MM
Cash Burn (Annual)	~C\$40.0M
Finance	\$30MM USD- Announced April 2018

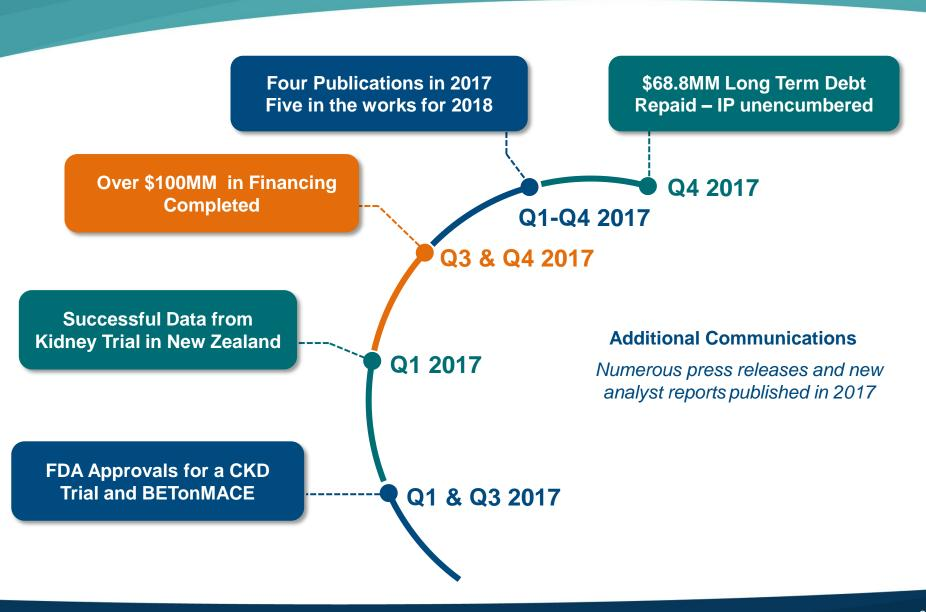
RVX Top Shareholders



- RVX shareholder base consists of several long term investors who have been supportive over 10 years
- RVX maintains a diversified public market float of approximately 54M shares

2017 Major Accomplishments






Shenzhen Hepalink Partnership



Resverlogix's partnership with Shenzhen Hepalink represents the largest single molecule deal in the history of China

RESVERLOGIX

Resverlogix – Shenzhen Hepalink Exclusive Licensing Agreement						
Compound	Apabetalone (RVX-208)					
Licensor	Resverlogix Corp.					
Licensee	Shenzhen Hepalink Pharmaceutical Co., Ltd.					
Territory	China, Hong Kong, Taiwan, and Macau					
Indications	Any approved indication					
Deal Structure	 US\$35M in equity investments in Resverlogix >US\$400M in projected future China sales milestones and licensing royalties 					
Developmental Costs	 Shenzhen Hepalink is responsible for all developmental costs for the licensed territories This includes the cost of additional clinical trials in the licensed territories, regulatory applications, etc. 					



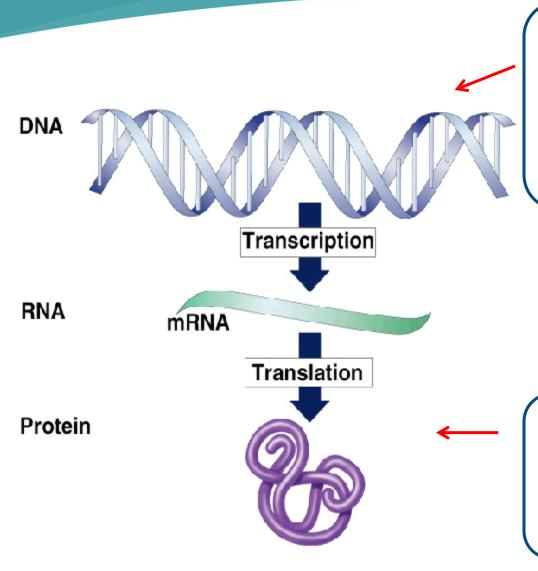




Apabetalone and the BET Platform

Unique Mechanism of Action





Genome Editing

The mechanism is based on cutting and pasting undesired/desired sequences into or out of the DNA, thereby altering the gene sequence and then re-introducing the modified DNA into the body.

CRISPR – gene editing within a cell sub population

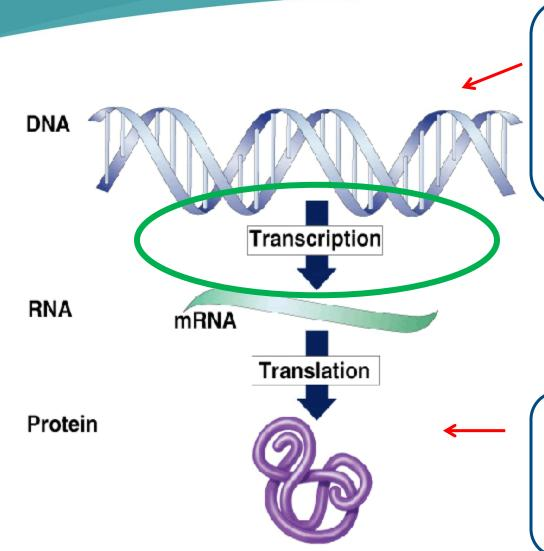
Protein Targeting

Focus on reducing or blocking the activity of **one** disease protein by using an inhibitor or antibody

Antibody or Inhibitor – blocks activity of one mediator of disease

Unique Mechanism of Action





Genome Editing

The mechanism is based on cutting and pasting undesired/desired sequences into or out of the DNA, thereby altering the gene sequence and then re-introducing the modified DNA into the body.

CRISPR – gene editing within a cell sub population

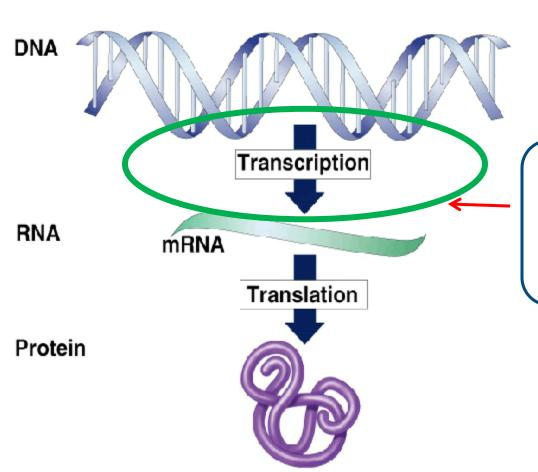
Protein Targeting

Focus on reducing or blocking the activity of **one** disease protein by using an inhibitor or antibody

Antibody or Inhibitor – blocks activity of one mediator of disease

Unique Mechanism of Action





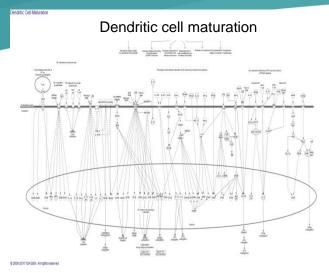
Transcriptional Regulation

Mechanism is based on changing the levels of disease causing **proteins** by modulating their expression at the gene level

Apabetalone – reduces expression of disease mediators

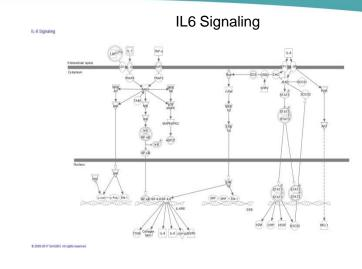
SOMAscan® Analysis of Plasma Proteome in CKD Patients IPA Canonical Pathways

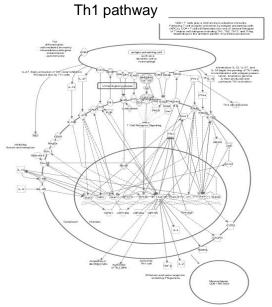


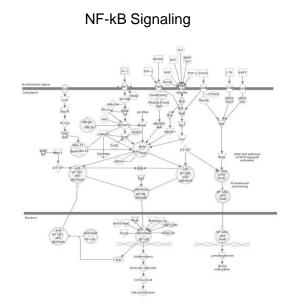


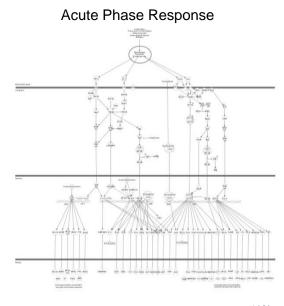
Prediction Legend
more extreme in dataset less
Increased measurement
Decreased measurement

Predicted activation
Predicted Relationships
Leads to activation
Leads to inhibition
Findings inconsistent with state of downstream molecule
Effect not predicted





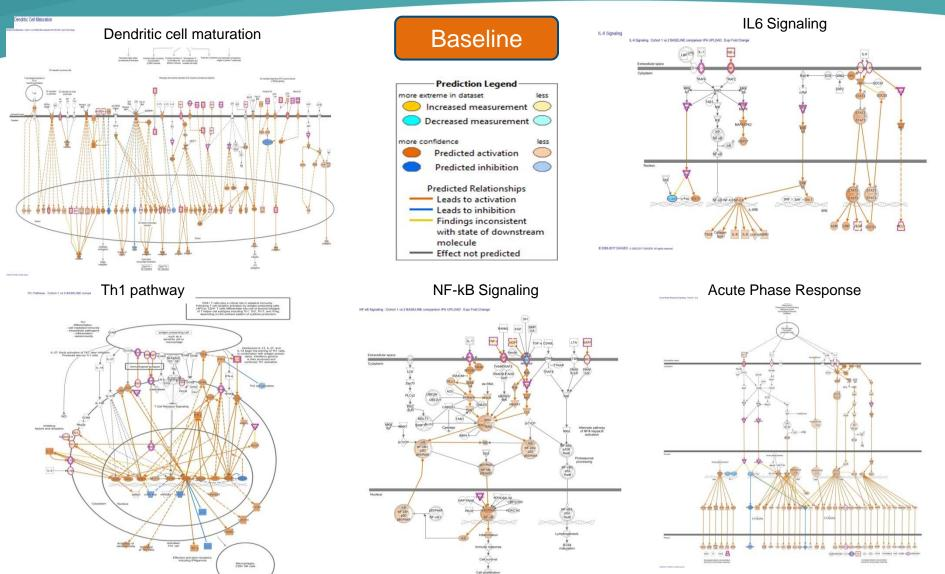




Wasiak et al., 2017 Δ>10% p≤0.05

SOMAscan® Analysis of Plasma Proteome in CKD Patients IPA Canonical Pathways: Top 5 Pathways Upregulated at Baseline





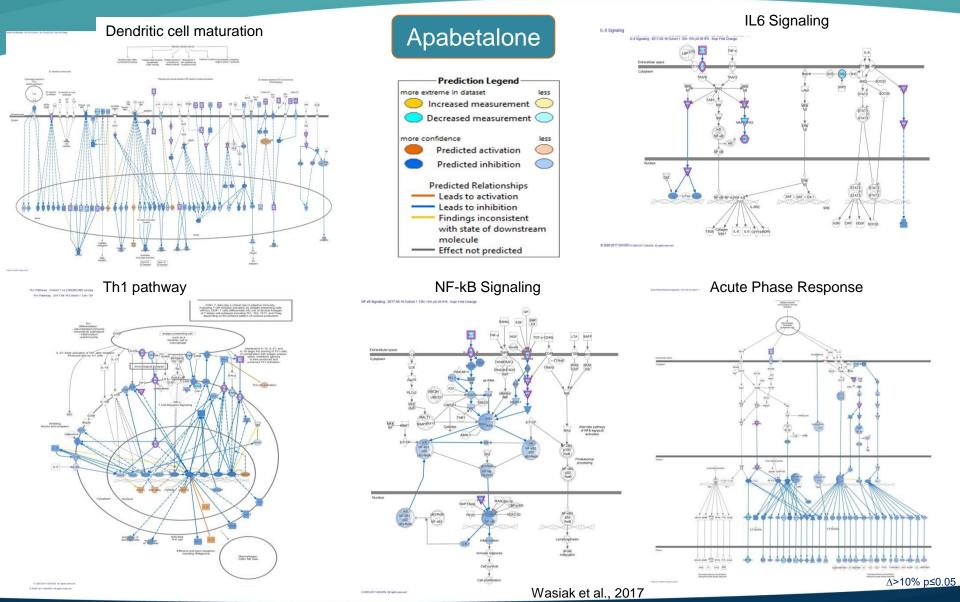
∆>10% p≤0.05

TSX: RVX

Wasiak et al., 2017

SOMAscan® Analysis of Plasma Proteome in CKD Patients IPA Canonical Pathways: Top 5 Pathways Downregulated with Apabetalone





Differentiation (RVX's BET Platform)

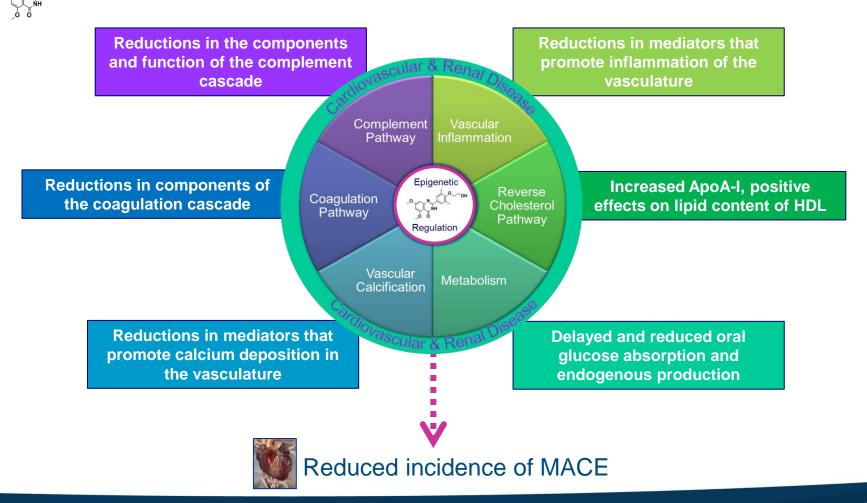


- Resverlogix has discovered compounds that selectively bind the bromodomains of BET proteins
 - Bromodomain selectivity: Resverlogix's apabetalone selectively targets BD2
 - BET (BRD2, BRD3, BRD4) protein selectivity: Our expertise in medicinal chemistry and epigenetics allows
 us to identify small molecules that target one or a specified subset of BET proteins
- Our Phase 2 clinical program provided us with what was the only blood bank of BET inhibitor-treated patients in the world
 - In-depth analysis such as proteomics, genomics, and pathway analysis revealed advanced knowledge of BET activities
 - The resulting knowledge from these activities provided a level of sophistication around BET that surpasses that of many others working in this area
- The properties of Resverlogix's molecules avoid side effects seen with other BETi
 - BET programs in oncology can tolerate a high degree of side effects due to the nature of the disease being treated
 - Chronic conditions such as cardiovascular disease and renal impairment require treatments with a sideeffect profile acceptable for long-term treatment

BET Inhibition Impacts the Pathways that Drive Cardiovascular Disease and Kidney Diseases



Apabetalone, a bromodomain extra-terminal (BET) protein inhibitor, regulates the expression of genes and restores the function of pathways underlying the pathogenesis of CVD and kidney disease

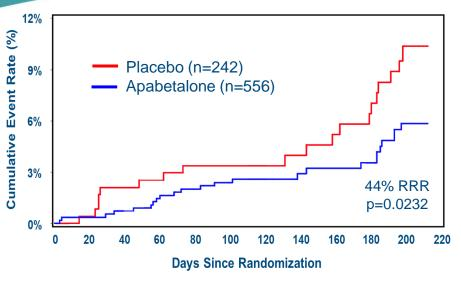


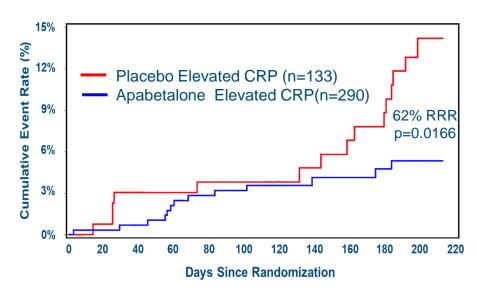


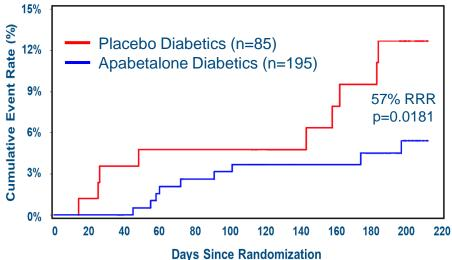
BETonMACE Clinical Program Overview

Nicholls et al. 2017 American Journal of Cardiovascular Drugs









MACE: <u>Major Adverse Cardiac Events including: death, myocardial infarction, stroke, coronary revascularization, hospitalization for acute coronary syndrome or heart failure</u>

Decrease in MACE was most profound in patients who had a higher level of inflammation such as patients with diabetes

CVD Program Moving Forward BETonMACE CV Outcomes Study





2,400 + subjects

- double blinded
- 1-2 week statin run-in



The study is an event-based trial and continues until 250 narrowly defined MACE events have occurred

Key inclusion criteria

- Type II Diabetes Mellitus
 - HbA1c > 6.5% or history of diabetes medications
- CAD event 7 days 90 days prior to screening
 - o Myocardial infarction (MI), unstable angina or percutaneous coronary intervention
- HDL < 1.04 for males and < 1.17 for females

BETonMACE Commenced November 2015

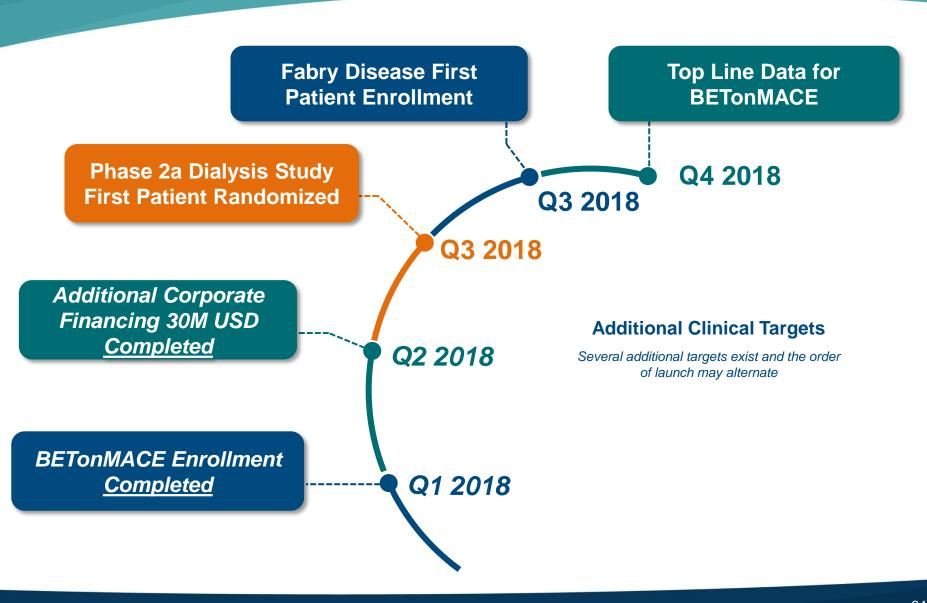




Apabetalone has already been tested in over 1,900 patients in 18 countries around the world.

2018 Milestone Targets





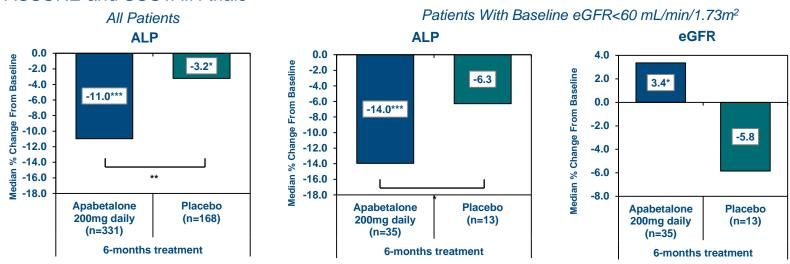


Chronic Kidney Disease Clinical Program
Overview

Rationale for Kidney Disease Program



 Apabetalone has demonstrated reductions in alkaline phosphatase (a strong marker of CKD risk) and improvements in eGFR in CKD patients (eGFR < 60 mL/min/1.73m²) with CVD in the phase 2 ASSURE and SUSTAIN trials



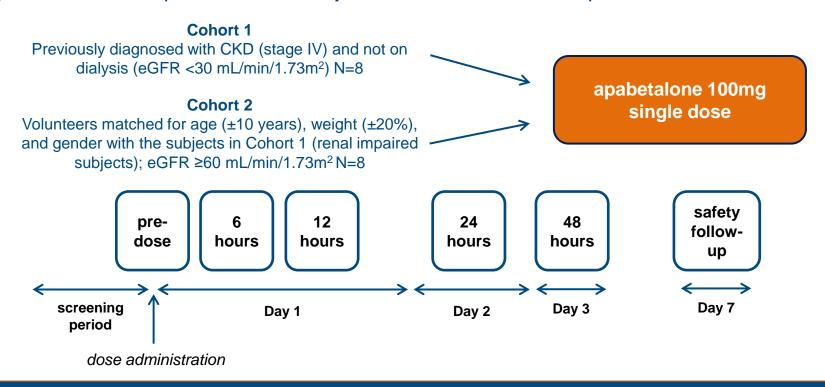
Data Presented in Keynote Address at the 2015 American Society of Nephrology Conference, San Diego

- Resverlogix believes that BET inhibition and apabetalone may have the potential to improve kidney function, as measured by eGFR, in patients suffering from various stages of kidney disease
- Resverlogix is currently investigating the potential for expansion into specific kidney indications:
 - CKD (Stages 3a and 3b) patients, with a history of CVD (Phase 3 BETonMACE subgroup)
 - High Risk CKD Patients on Dialysis (Phase 2a BETonRenal study)

Kidney Disease Phase I Study



A Phase I, Open-Label, Parallel Group Study to Evaluate the Safety and Pharmacokinetics of a Single Oral Dose of Apabetalone in Subjects with Severe Renal Impairment



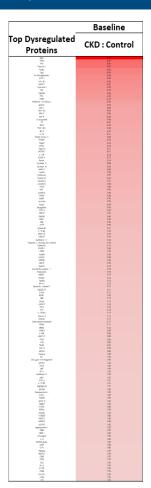
Trial demonstrated that apabetalone has a highly differential effect on protein levels based on disease status, healthy vs sick, reducing a variety of plasma proteins and downregulating pathways activated in the CKD cohort

CKD Program - Phase 1 Data Effect of Apabetalone on Differentially Expressed Proteins



288 proteins were different between the plasma of CKD patients and matched controls (red indicates higher protein levels in CKD/control)

CKD = Subjects with stage 4 Chronic Kidney Disease



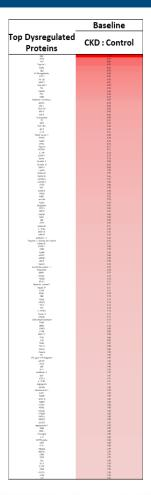
Blue = downregulated; white = no change; Red = upregulated

CKD Program - Phase 1 Data Effect of Apabetalone on Differentially Expressed Proteins




288 proteins were different between the plasma of CKD patients and matched controls (red indicates higher protein levels in CKD/control)

CKD = Subjects
with stage 4
Chronic Kidney
Disease



100mg Dose Apabetalone

Blue = downregulated; white = no change; Red = upregulated



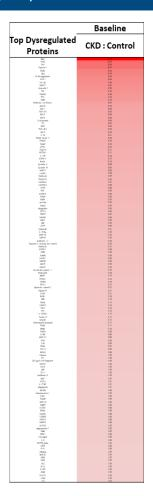
CKD Program - Phase 1 Data Effect of Apabetalone on Differentially Expressed Proteins



288 proteins were different between the plasma of CKD patients and matched controls (red indicates higher protein levels in CKD/control)

CKD = Subjects with stage 4 Chronic Kidney Disease


152 of the 288 differentially expressed proteins in the CKD patients were downregulated at 12 hours following one dose of apabetalone



100mg Dose Apabetalone

Blue = downregulated; white = no change; Red = upregulated

In CKD patients, one dose of apabetalone reduced CKD and CVD biomarkers that were dysregulated at baseline



SOMAscan® Analysis of Plasma Proteome – Phase 1 Trial

Apabetalone Reduces CVD and CKD Biomarkers

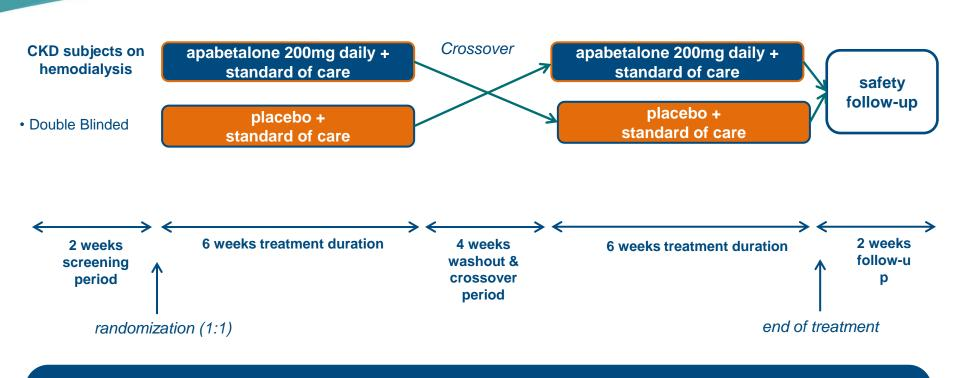


	Protein Name	Gene Symbol	Subjects with CKD (stage IV) (n=8) treated with 100 mg Apabetalone		Matched Control Subjects (n=8) treated with 100 mg Apabetalone	
			% ∆ from baseline at 12h	p-value	% ∆ from baseline at 12h	p-value
	Interleukin-6	IL6		0.05	NS	
	Interleukin-1 alpha	IL1A		0.01	NS	
Inflammation	Interferon gamma	IFNG		0.04	NS	
	TNF receptor superfamily member 1A	TNFRSF1A		0.05	NS	
	C-reactive protein	CRP		0.04	NS	
	Tumor necrosis factor	TNF		0.02	NS	
/	P-selectin	SELP		0.04	NS	
Cell Adhesion	E-selectin	SELE		0.01		0.02
	Intercellular adhesion molecule 1	ICAM1		0.05		0.04
\	Vascular cell adhesion protein 1	VCAM1		0.01	NS	
Matrix Remodeling Calcification	Fibronectin	FN1		0.02	NS	
	Stromelysin-1	MMP3		0.02	NS	
	Stromelysin-2	MMP10		0.02	NS	
	Osteopontin	SPP1		0.01		0.04
Thrombosis	Plasminogen activator inhibitor 1	SERPINE1		0.04	NS	
	Tissue-type plasminogen activator	PLAT		0.01	NS	
	Urokinase-type plasminogen activator	PLAU		0.01	NS	
	D-dimer	FGA/B/C		0.05	NS	
	Urokinase plasminogen activator surface receptor	PLAUR		0.02	NS	

Apabetalone reduces markers of inflammation, cell adhesion, matrix remodeling, calcification and thrombosis in the CKD cohort after one dose and 12 hours

BETonRENAL Dialysis Study Design





- The study is an sequential cross-over trial to evaluate the safety, tolerability, and efficacy of apabetalone in CKD patients on hemodialysis in addition to standard of care
- 30 CKD patients receiving standard regimens of hemodialysis three days per week
- · Clinical sites identified and prepared to begin patient enrollment

Kidney Disease Program Clinical Advisory Board





Dr. Kamyar Kalantar-Zadeh Chair *UC Irvine Chief Nephrology*



Prof. Vincent BrandenburgMember
University Hospital RWTH Aachen



Dr. Carmine ZoccaliMember *University Pisa*



Dr. Marcello Tonelli Member *University of Calgary Chair Medical Research*



Dr. Srinivasan BeddhuMember
University of Utah



Dr. Mathias Haarhaus Member *Karolinska University Hospital*

Investment Opportunity



- Phase 3 company focused on significant unmet need in <u>high-risk CVD</u> patient population with lead therapeutic - apabetalone
- Market leader with significant potential targeting high-risk unmet need in several patient groups – Over 10MM patients in top 7 markets
- Advancing development of apabetalone in high-risk (dialysis) CKD patients New phase 2 clinical trials to commence in early 2018
- Well established safety profile to date, over 1,900 patients treated with apabetalone with no significant safety issues
- Proven track record of funding development while minimizing shareholder dilution



Resverlogix Corp. Corporate Update

May, 2018

Calgary, AB & San Francisco, CA